# Increasing Confidence on Measurement-Based Contention Bounds for Real-Time Round-Robin Buses

Gabriel Fernandez\*,†, Javier Jalle\*,†, Jaume Abella†, Eduardo Quiñones†, Tullio Vardanega\*, Francisco J. Cazorla†,‡

\*Universitat Politècnica de Catalunya, Spain \*University of Paduam, Italy †Barcelona Supercomputing Center, Spain †Spanish National Research Council (IIIA-CSIC), Spain

# **ABSTRACT**

Contention among tasks concurrently running in a multicore has been deeply studied in the literature specially for on-chip buses. Most of the works so far focus on deriving exact upperbounds to the longest delay it takes a bus request to be serviced (ubd), when its access is arbitrated using a time-predictable policy such as round-robin. Deriving ubd for a bus can be done accurately when enough timing information is available, which is not often the case for commercial-of-the-shelf (COTS) processors. Hence, ubd is approximated  $(ubd_m)$  by directly experimenting on the target processor, i.e by measurements. However, using  $ubd_m$  makes the timing analysis technique to resort on the accuracy of  $ubd_m$  to derive trustworthy worst-case execution time estimates. Therefore, accurately estimating ubd by means of  $ubd_m$  is of paramount importance. In this paper, we propose a systematic measurement-based methodology to accurately approximate ubd without knowing the bus latency or any other latency information, being only required that the underlying bus policy is round-robin. Our experimental results prove the robustness of the proposed methodology by testing it on different bus and processor setups.

#### 1. INTRODUCTION

The pressure on real-time industry to adopt multicore as its reference processing platform has increased over the last years. Chip vendors are driven by the mainstream market and its high performance demands rather than by the timing requirements of the comparatively small real-time market. Further, evaluations of – typically non commercial-off-the-shelf (COTS) – multicores in real-time systems performed by academia envisage significant benefits of multicores.

Real-time industry, though, is far from completing the transition to multicores: real-time industry needs to resort to COTS processors to obtain the level of performance needed at an affordable cost. However, COTS processors do not target time predictability as needed in the real-time domain. This calls for timing analysis solutions for COTS multicores, for which to our knowledge a full-fledged WCET estimation solution does not exist. For this reason, in this paper we talk about execution time bounds (ETB) rather than Worst-Case Execution Time (WCET) estimates that is used for single-cores, or customized WCET-aware multicores, for which timing analysis techniques are much more mature.

COTS multicores challenge timing analysis due to the diffi-

Permission to make digital or hard copies of all or part of this work for personal or classroom use is granted without fee provided that copies are not made or distributed for profit or commercial advantage and that copies bear this notice and the full citation on the first page. Copyrights for components of this work owned by others than ACM must be honored. Abstracting with credit is permitted. To copy otherwise, or republish, to post on servers or to redistribute to lists, requires prior specific permission and/or a fee. Request permissions from Permissions@acm.org.

*DAC '15* June 07 - 11, 2015, San Francisco, CA, USA Copyright 2015 ACM 978-1-4503-3520-1/15/06...\$15.00 http://dx.doi.org/10.1145/2744769.2744858.

culties to consider the impact of contention in shared resources (e.g., a shared bus) on ETB. There have been several works analyzing the worst-case contention that tasks in a multicore suffer due to access to the on-chip bus [6]. For static timing analysis (STA), if enough information about the processor is available, it can be derived the worst impact of contention that applications requests can suffer on the access to the bus, called Upper Bound Delay (ubd), which can be then factored in when deriving ETB. However, as the complexity of the multicore processors used in real-time domains continues to increase and the information about their internal functioning is not available, the a-priori analytical derivation of *ubd* becomes harder. As a matter of fact, the contention of the P4080 processor has been analyzed by an avionics end-user and a STA tool provider [12] using measured ubd values  $(ubd_m)$ , i.e. values derived from experimentation on the P4080 [11], rather than ubd. This fact talks about the difficulties that COTS-multicore end-users and STA tool-providers have in finding processor internal information, about the memory bus in this case, to derive ubd. Hence, the confidence of the resulting ETB rests on the confidence on  $ubd_m$  and, in particular, on how accurately it approximates the actual ubd. In the context of Measurement-Based Timing Analysis (MBTA) deriving  $ubd_m$  is also key to determine whether the accesses to a shared resource of a task running in a multicore experience high contention. This ultimately increases confidence on MBTA, which is widely used across automotive, avionics and space industries among others.

To our knowledge, so far  $ubd_m$  has been obtained with specific user-level application kernels called, micro-benchmarks or resource stressing kernels (rsk) [15, 11, 5]. The basic methodology to derive  $ubd_m$  consists in running a given software component under analysis (scua) against several rsk. In particular  $ubd_m$  is derived dividing the execution time increase of the scuaw.r.t. its execution time in isolation ( $d_{et} = ExecTime_{rsk}$  $ExecTime_{isol}$ ) by the number of bus requests made by the  $scua, n_r$ . That is  $ubd_m = d_{et}/n_r$ . Despite rsk are designed to put high load on a target shared resource (e.g., the bus) so that the scua slowdown significantly increases, no evidence has been provided about whether  $ubd_m$  closely matches ubd for this methodology based on running a given scua against several rsk, or only running several copies of the rsk. Focusing on roundrobin(RR) buses, this paper makes the following contributions. 1) We show that running a scua against rsk putting high load on the bus does not make that all scua's bus accesses suffer a contention equal to ubd. We also show that taking as scua one rsk and running it against several rsk copies neither ensures that each request to the bus suffers ubd nor helps deriving a good approximation  $(ubd_m)$  to it.

2) We identify the reasons behind this inability to derive a  $ubd_m$  that closely approximates ubd. We show that under heavy load scenarios round-robin presents a synchrony effect that makes each request in the scua suffer a given (single) contention delay that cannot be ensured to match ubd. Contention delay is determined by the time elapsed since the previous request was served until the current one becomes ready to be sent to the bus, which we call the injection time.

3) We propose a methodology to derive ubd resorting on measurements and without knowing the latency of the bus, hence being applicable to a wide range of processor designs. The basic approach consists in varying the injection time between requests to the bus until each request suffers ubd. This is implemented by injecting nop operations among the requests accessing the bus.

With our methodology we successfully derive ubd on two multicore setups, one of which matches the Cobham Gaisler NGMP multicore processor [2]. Overall, our methodology helps increasing the trustworthiness of the derived ETB of the timinganalysis tool/technique on COTS multicores deploying buses.

# ON-CHIP BUS CONTENTION ANALYSIS

One of the most critical shared resources in multicore processors is the interconnection network. Bus-based networks can significantly lower energy consumption and simplify network protocol design and verification, with small impact in performance [16, 19]. Examples of widely used buses include the Advanced Microcontroller Bus Architecture (AMBA) that is used not only in microcontroller devices but also on a range of ASIC and SoC parts with real-time capabilities.

We study round-robin (RR) which allows deriving time-composable bounds for the access latency to the bus, such that the load that a requester puts on the bus does not affect the time bounds derived for another requester [13]. Let us assume a RR arbitrated bus accessed by  $N_c$  requesters (cores). If requester  $c_i$ , with  $i \in \{1,...,N_c\}$ , is granted access in a given round, the priority ordering for the next round is defined as follows:  $c_{i+1}, c_{i+2}, ..., c_{Nc}, c_1, c_2, ..., c_i$ . The core with the highest priority is  $c_{i+1}$  and  $c_i$  is the one with the lowest. Since RR is work conserving, a lower priority requester can use the bus when all higher priority requesters do not use it. The *ubd* that a request can suffer due to contention corresponds to the case in which the request has the lowest priority and all the rest of sequesters have pending requests. In that situation, the request has to wait for all the  $N_c-1$  sequesters to use the bus for a maximum of  $l_{bus}$  cycles:

$$ubd = (N_c - 1) \times l_{bus} \tag{1}$$

When not enough details about the hardware are known [12] *ubd* cannot be obtained analytically but it has to be derived by experimentation. One of the main complexities when designing an experiment to maximize the impact that the interfered scua's bus requests suffer from other co-running software components is that contention depends on how scua's requests aligns with contending requests. Let us assume several arbitrary software components,  $SC = \{sc_1, sc_2, ..., sc_{N_c}\}$ , one of which is our *scua* with  $N_c$  being the number of cores. If we run all SC, it is unlikely that each scua's request suffers ubd, since when a request  $r_i$  from the *scua* becomes ready, its RR priority is not necessarily the lowest one and hence, it does not have to wait *ubd* cycles for the bus.

Given a scua, in theory, one could design a worst-contender sc such that every time the scua tries to send a request, it has the lowest priority and all worst-case contenders running in the other cores have a request ready at exactly that moment. This makes the scua suffer ubd on every request. However, such a worst-case scenario is very complex to reproduce because the worst-contender is scua-dependent. And more importantly, the level of knowledge on the timeliness of the requests done by the scua and control required on the worst-contender to generate requests in the desired processor cycles is too high to be a viable solution. Hence, from an user perspective it is hard, if at all possible, controlling the particular cycles when the worst-contender issues its requests to enforce a particular interleaving with the request of the scua. Overall, we conclude that the approach based on designing worst-case contenders is not possible in general.

```
1: for i = 0 to bus_{Accesses}/5 do
                                    1: for i = 0 to bus_{Accesses}/5 do
     ld [0x10000000], $0
                                          1d [0x10000000], $0
                                    3:
     ld [0x10001000], $0
     ld [0x10002000], $0
                                    4:
                                          ld [0x10001000], $0
     ld [0x10003000], $0
                                    5:
                                          ld [0x10002000], $0
     1d [0x10004000], $0
   end for
                                          ld [0x10003000], $0
                                         nop
ld [0x10004000], $0
                                   10:
                                          nop
                                   12: end for
             (a) rsk l2hit
                                          (b) rsk-nop l2hit (k=1)
```

Figure 1: Pseudo-code of one rsk and rsk-nop

From the analysis point of view the goal is accounting ubd for every request to the shared resource when deriving ETB for a scua. Estimating ubd with measurements requires architecting a set of test cases such that enough confidence can be obtained on the execution time measurements to capture the worst contention for the scua, so that every request to the shared resource suffers ubd.

As building-blocks to design such measurement-based approach we use rsk [15, 11, 5], which are small user-level kernels that stress specific hardware resources. rsk comprise a single loop with instructions of the same type that are chosen to stress a specific hardware resource. In the particular case of this paper we designed a rsk that puts high load on the bus on our reference architecture, in which the bus serves as bridge between private on-core L1 instruction (IL1) and data (DL1) caches and the L2 cache. The rsk is architected so that every instruction misses in the DL1 and hits in the L2. This ensures a short turn-around time for the requests hence keeping the bus used as much as possible. For a least recently used (LRU) or FIFO replacement policy, we do so by building a loop with W+1instructions, where W is the number of DL1 cache ways. For instance, if W = 4, five instructions are needed in the loop (see Figure 1(a)). Those instructions are loads having a predefined stride among them which makes them to be mapped into the same DL1 set and to exceed its capacity, hence systematically missing in DL1. Further, accessed addresses fit in L2. In this way all accesses miss in DL1 and hit in L2. Other rsk designs focusing on exceeding cache capacity, not a single set, can be easily implemented.

#### SYNCHRONY EFFECT 3.

Intuitively one would expect that running a scua against several rsk represents the worst-case contention scenario, which could be used to obtain  $ubd_m$ . Next we show that this intuition is wrong in practice. This is so because under heavy load conditions RR buses trigger a synchrony-effect.

The synchrony-effect makes the bus behave as if it were timemultiplexed among cores, with each core having a time slot equivalent to the delay it takes to process one request. In such a time-shared scenario the RR time window is equivalent to the addition of the time slot given to each core. The latency suffered by each scua request $(r_i)$  depends on the time interval between  $r_i$  and its preceding request  $r_{i-1}$  and how it aligns to the RR time window.

In this section we analyze the *synchrony effect* under a scenario with high load on the bus, which we achieve by using  $N_c - 1 \, rsk$  as the contenders of the scua. In a first experiment, Section 3.1, we consider as scua an arbitrary sc. In a second experiment, Section 3.2, we consider as scua a rsk. All experiments are carried out in our reference multicore that is detailed in Section 5(a 4-core multicore with each core comprising a private DL1 and IL1, each core connects to the L2 cache through a RR arbitrated bus). Designing a rsk that stresses the bus requires that most of the rsk's instructions access and hit in the L2 cache. In particular we use load operations that hit in

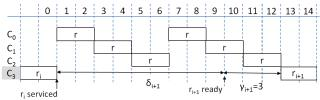


Figure 2: Contention delay,  $\gamma_{i+1}$ , suffered by  $r_{i+1}$  when  $\delta_{i+1}=9$ 

L2. L2 load hits produce the highest bus contention since they keep the bus busy until the L2 answers the request, rather than splitting the request as it occurs with L2 load misses or being immediately answered as happens with all store requests.

# 3.1 Synchrony effect: scua against rsk

Let us assume that the scua has several requests to the bus:  $R = \{r_0, r_1, ..., r_m\}$ . Those requests occur at arbitrary times (e.g., due to a DL1 miss), so that some time elapses since a request  $r_i$  is serviced until the next one,  $r_{i+1}$ , is ready to be issued. Such inter-request latency also determines the (injection) time between the requests they generate. Let  $\delta_i$  be the injection time between requests  $r_{i-1}$  and  $r_i$ . Hence, for the scua we have  $\Delta_{scua} = \{\delta_1, \delta_2, ..., \delta_m\}$ . In our reference architecture  $\delta_i$  is equivalent to the time elapsed since the data loaded by  $r_{i-1}$  is sent back to DL1 until  $r_i$  is ready to access the bus. When the scua runs simultaneously with other sc, each of its request  $r_i$  may suffer a contention  $\gamma_i$ . Hence, we have  $\gamma_{scua} = \{\gamma_0, \gamma_1, ..., \gamma_m\}$  for the requests in the scua.

As rsk put high load on the bus, intuitively using  $N_c-1$  rsk as the contenders of the scua should make that each of its requests suffer ubd in the bus. Since rsk are designed to access the bus with high frequency, they have low injection time among requests  $\delta^{rsk}$ . Of course, rsk must not complete execution before the scua.

When a given scua runs (in a given core  $c_i$ ) against  $N_c-1$ rsk we observe that in the same cycle when a given request  $r_i$ of the scua is completed, each of the  $N_c - 1$  rsk have a pending request. This is generally the case since  $N_c-1$  can fully load the bus – otherwise the resource would be overdimensioned. That is, the time it takes  $r_i$  to be processed by the bus, is longer or equal than  $\delta^{rsk}$ , which is the time any rsk needs to have a request ready. As a result, the rounds of arbitration after  $r_i$  is processed are fixed with RR priority given to cores  $c_{j+1}$ ,  $c_{j+2}$ , ...,  $c_{N_c}$ ,  $c_1$ , ...  $c_j$ . In Figure 2, once request  $r_i$  sent from core  $c_3$  is serviced in cycle 0, the requests from the other contenders  $(c_0, c_1, c_2)$  are ready. In this scenario, the sequence of events after  $r_i$  is processed is fixed. In fact the same sequence happens after every request of  $c_3$ . This sequence starts with the grant being given to  $c_0$  then to  $c_1$  and finally to  $c_2$ . If at the end of this sequence  $c_3$  has another request  $r_{i+1}$  ready, it is given the grant and the process starts again. The arbitration sequence repeats until  $c_3$  has a request. Note that it does not matter how RR priorities are assigned at the beginning of the execution: after the first request of  $c_3$  the rounds of arbitration, and hence the contention delay each request suffers  $(\gamma_i)$  by the following requests, are the same and depend on  $\Delta_{scua}$ .

In the scenario drawn in Figure 2,  $r_{i+1}$  becomes ready in cycle 9 when the grant is given to  $c_1$ , so it has to wait  $\gamma_i = 3$  cycles that is smaller than ubd, 6 cycles in this example. In a different run  $r_{i+1}$  may become ready in a different cycle, hence suffering different contention. Hence, the fixed injection time among requests makes that each request  $r_i$  suffers a given  $\gamma_i$  in each run that can be smaller than ubd. Overall, the synchrony behavior that RR presents under high load conditions makes that the sequence of events after each arbitration is the same so that running the scua against rsk fails achieving that each request of the scua suffers ubd.

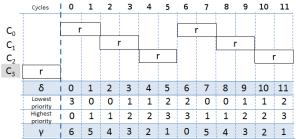


Figure 3: Contention delay  $\gamma$  as a function of  $\delta$ . In each cycle priorities are those at the start of the cycle, prior to arbitration.

### 3.2 Synchrony effect: rsk against rsk

Next we show that when we use a rsk as scua and run it in a workload with other rsk as contenders, requests of the scua do not suffer ubd delay. In such experiment all requests have the same injection time, i.e  $\delta_i = \delta, \forall i$ , with  $\delta = \delta^{rsk}$ .

Let us assume that request  $r_i$  from core  $c_j$  becomes ready exactly the same cycle when the previous request  $r_{i-1}$  completes its execution in the bus, i.e.  $\delta=0$ . In that scenario, we know that 1) in that very same cycle the priority of  $c_j$  is the lowest, and 2) due to the synchrony effect in that very same cycle the rest of contenders will have a request ready and hence  $r_i$  would suffer a contention  $\gamma=ubd=6$ . This scenario is presented in the upper part of Figure 3. The first column in the matrix in the lower part of the figure shows  $\delta$  – that equals 0 in this case –, the core with the highest and lowest priority, and the contention delay  $\gamma$  suffered by  $r_i$ .

Let us now assume that the injection time is higher than 0,  $\delta>0$ . This may be due to the fact that after  $r_{i-1}$  completes in the bus, it takes a given processing time the core to execute the next instruction that generates  $r_i$ . In the matrix at the bottom of Figure 3 we see that, as  $\delta$  increases  $\gamma_i$  decreases down to 0. This happens when all the other contenders have already processed their requests and the priority of  $c_3$  is the highest, making  $r_i$  suffer a contention  $\gamma=0$ . In Figure 3 we observe that this latter case happens for  $\delta=6$ . When the delay of the current request  $r_i$  and the previous request  $r_{i-1}$  is  $\delta=ubd+1=7$ , by the time  $r_i$  is sent  $c_3$  has the lowest priority and the next core in RR order,  $c_{(3+1)\%4}=c_0$ , already spent one cycle on the bus, so  $\gamma=ubd-1$ . The same behavior repeats periodically with a period of ubd. Overall, the contention delay,  $\gamma$ , that each request of the rsk suffers is:

$$\gamma(\delta) = \begin{cases} ubd & \text{if } \delta = 0\\ (ubd - (\delta \bmod ubd)) \bmod ubd & \text{otherwise} \end{cases}$$
 (2)

If  $\delta=0$  then each rsk request suffers a contention delay  $\gamma=ubd$ . However, if there is a minimum injection time between the accesses generated by two consecutive instructions, the ubd is never reached, despite the rsk having consecutive instructions making requests to the bus. Hence, our methodology has to deal with this consideration when deriving ubd.

In the general case  $\delta$  depends on the architecture under consideration. For instance, in our reference architecture, with  $\delta = \delta^{rsk} = 1$ , we are only able to reach  $\gamma(\delta) = ubd - 1$ . As seen in Figure 3, for  $\delta = 1$  we have  $\gamma = 5$  (so ubd - 1). Without knowing the particular values of ubd and  $\delta$  it is hard – if at all possible – to determine which value has  $\gamma_i$  for each request  $r_i$  in rsk and even harder ensuring if  $\gamma_i$  matches ubd. Overall, using rsk as scua and running it against other rsk is not sufficient to make  $ubd_m = ubd$ .

# 4. PROPOSED METHODOLOGY

Our goal is deriving a methodology based on several test cases executed on the target multicore platform to derive ubd. We build on the  $synchrony\ effect$  presented in Section 3.

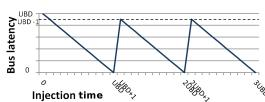


Figure 4: Saw-tooth behavior of RR under high load

## 4.1 The rsk-nop kernel

The synchrony effect allows enforcing each request to suffer contention as determined by the injection time (see Equation 2). To that end we generate a new rsk called rsk-nop( Figure 1(b) ) in which we inject low-latency operations, e.g. nop operations, between the instructions accessing the bus (e.g., loads). Those nops delay the cycle in which each request to the bus becomes ready with respect to the previous request, which artificially modifies the injection time of the rsk. That is, while in the original case with consecutive bus-accessing operations the time between them is  $\delta = \delta^{rsk}$ , if we add one nop the latency becomes  $\delta = \delta^{rsk} + \delta^{nop}$ , where the latter is the delay added by one nop.

By varying the number of nop operations, k, inserted between bus-accessing operations, each request experiences different contention delays  $(\delta)$ . As a result, the contention delay experienced by the different rsk-nop has a saw-tooth behavior as shown in Figure 4. The maximum contention (shown in the Y axis) obtained with Equation 2 is ubd and only occurs when  $\delta=0$  (shown in the X axis). With  $\delta>0$ , the maximum contention obtained is ubd-1 at every point in which  $\delta$  is one cycle more than a multiple of ubd.

This phenomenon is better illustrated in Figure 5. We start from the scenario in Figure 5 a), in which we focus on an architecture with  $\delta^{rsk} = 1$  and a request that suffers  $\gamma(\delta^{rsk}) = 5$ cycles. In Figure 5 b)-d) we show the effect of increasing the number of nop operations between instructions generating consecutive requests, with  $\delta^{nop} = 1$ . In scenario Figure 5b),  $\gamma(\delta^{rsk} + \delta^{nop})$  decreases down to 4 with respect to the original scenario depicted in Figure 5a).  $\gamma(\delta)$  keeps decreasing as the number of *nop* operations injected, k, increases from 1 up to 5, see Figure 5c). Note that cases for k = 2, k = 3 and k = 4have been omitted for space constraints. However, in the scenario d), when k=6, we observe that the next request has to wait for all 3 other cores to proceed with their requests, thus increasing  $\gamma(\delta)$  up to 5. It can be observed that, by varying the number of *nop* operations between requests, we can explore different alignment scenarios that appear due to the synchrony

Overall, when  $\delta^{rsk}>0$ , the maximum contention that requests can suffer as k varies is ubd-1, as shown in Equation 2. The contention reaches ubd only when the injection time among any of the bus-accessing instructions is zero. However, the period of the saw-tooth is exactly the ubd value regardless of  $\delta^{rsk}$ . Hence, the exact value of ubd can be derived from the saw-tooth period of  $\gamma(\delta)$  when varying k, and this holds true for any injection time.

# 4.2 rsk-nop application methodology

Our methodology to derive ubd requires carrying out several experiments using rsk-nop as scua and several rsk – the original ones without any nop operations between bus-accessing instructions – as contender sc.

rsk-nop, used as scua, can be parameterized by varying in an incremental way the number of nop operations, k, between bus-accessing requests, as well as the type of instructions used to access the bus: rsk-nop(t,k). In our target architecture the type of instructions that can be used are store or load instructions. By default we use load instructions for both the rsk-nop

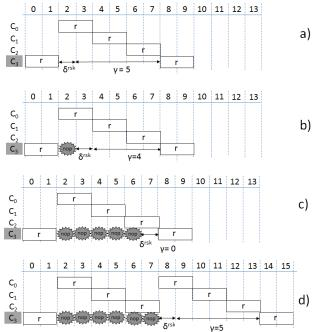


Figure 5: Timing of the scenario draw in Figure 3 as we add *nop* operations: a) 1 nop, b) 2 nop, c) 5 nop, d) 6 nop.

and the rsk. In Section 5 we show the issues of using stores due to the presence of store buffers in the pipeline.

rsk, used as contender sc, can be parameterized by varying the type of instruction, t, used to stress the resource, sc(t).

We run rsk-nop(t, k) against  $N_c-1$  copies of rsk(t), recording its execution time,  $et_{scua}^{sc}(t, k)$ , and computing the execution time increase with respect to the execution time of scua in isolation,  $d_{bus}(t, k) = et_{scua}^{sc}(t, k) - et_{scua}^{isol}(t, k)$ . The observed  $d_{bus}(t, k)$  has a saw-tooth behavior as we vary k and its period gives ubd(t) for each type of access t. As expressed in the Formula 3, the execution time increase suffered for two different injection times,  $k_i$  and  $k_j$ , will be equal if i - j = ubd:

$$ubd(t) = |k_i - k_j| : (k_i \neq k_j) \text{ and } (d_{bus}(t, k_i) = d_{bus}(t, k_j))$$
 (3)

In the previous discussion we have assumed that  $\delta_{nop}=1$ . This is typically the case in most architectures since nop operations do not have input/output dependencies and use the fast integer pipeline – if any. In the unlikely case  $\delta_{nop}>1$ , varying the number of nops will be equivalent to sampling the saw-tooth behavior presented in Figure 4. If the value of  $\delta_{nop}$  can be derived, we can obtain the saw-tooth period easily. To this end, we have designed a rsk in which all the operations in the loop-body are nops. The loop body is made as big as possible without causing instruction cache misses. By dividing the execution time of such rsk by the number of nop operations executed we can derive  $\delta_{nop}$  very accurately.

#### 4.3 Summary

The proposed methodology empirically derives  $ubd_m$  requiring very limited knowledge about the underlying architecture (often available in the corresponding manuals).

Inputs: Our approach requires knowing that the bus arbitration policy is RR and the type of instructions that may generate requests to the bus. Both of which can be found in processors' manuals.

Confidence: Two elements are central to confidence on the obtained  $ubd_m$ . First,  $N_c-1$  cores running a rsk should suffice to increase the utilization of the bus to 100%, other than handshaking time. In many architectures, performance monitoring counter support exists to measure the bus utilization. For instance, counters 0x17 and 0x18 in the Cobham Gaisler NGMP

provide per-core and overall bus utilization [3]. And second, it is required deriving  $\delta^{nop}$  since it is needed to determine the saw-tooth period. As stated before, our simple rsk including only nop operations can be used to derive  $\delta^{nop}$ .

 $Using\ ubd_m$ : The derived bound,  $ubd_m$ , can be used by STA by simply adding it to the access time to the bus [12]. With MBTA it is required to determine an upper-bound to the number bus requests,  $n_r$ , that the scua performs to the bus. The ETB of the scua is padded with  $pad = n_r \times ubd_m$ .

# 5. EVALUATION

First, we detail our experimental setup in Section 5.1. Then, we show how rsk-nop helps deriving ubd in the presence of the synchrony effect (Section 5.2). For this validation of the methodology we assume that the bus latency and the actual value of ubd are known. This information is not provided in Section 5.3, which represents the actual case of the applicability of the methodology to a COTS multicore.

# 5.1 Experimental Setup

We model a 4-core NGMP [2] running at 200MHz comprising a bus that connects cores to the L2 cache and an on-chip memory controller. Each core has its own private instruction (IL1) and data (DL1) caches. IL1 and DL1 are 16KB, 4-way with 32-byte lines. The shared second level (L2) cache is split among cores with each core receiving one way of the 256KB 4-way L2. Hence, contention only happens on the bus and the memory controller. DL1 is write-through and all caches use LRU replacement policy. With DRAMsim2 [20] we model a 2-GB one-rank DDR2-667 [10] with 4 banks, burst of 4 transfers and a 64-bit bus, which provides 32 bytes per access, i.e., a cache line. In a study with the European Space Agency we evaluated the performance estimates provided by our simulator against a real NGMP implementation, the N2X [3] evaluation board, using a low-overhead kernel that allowed cycle-level validation. Our results for EEMBC benchmarks showed a deviation in terms of accuracy of less than 3% on average and for the NIR HAWAII benchmark [8] the inaccuracy reduces to less

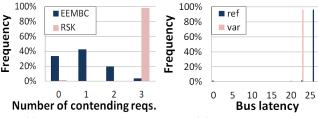
In order to show the robustness of the proposed methodology we evaluate it in this reference architecture as well as a variant architecture (labeled as ref and var respectively in following figures) in which DL1 and IL1 latency is 4 instead of 1 cycle, which increases the injection time of all bus-access instructions by 3 cycles, from 1 to 4. We show how our methodology based on rsk-nop manages to derive ubd on both setups.

For the evaluation we use the EEMBC Autobench suite [14], which models some real-world automotive critical functionalities. We also use rsk and rsk-nop as presented in previous Sections, which use load operations to access the bus.

# 5.2 Observing the Synchrony Effect

For the purpose of showing how rsk-nop allows approximating ubd we use the following timing information: the bus has a maximum latency of 9 cycles per contender (6 cycles corresponding to the L2 hit latency and 3 cycles for bus transfer and arbitration handover). As a result ubd is 27 cycles in this case, see Equation 1.

In a first experiment, we run 8 randomly generated 4-tasks workloads with EEMBC benchmarks under the ref architecture. Figure 6(a) shows the histogram of the number of contenders ready to send a request when the EEMBC in core  $c_0$  tries to access the bus. Results across different workloads are quite similar. As it can be seen (dark bars), the EEMBC in core  $c_0$  finds the bus empty or with one contender most of the times when other EEMBC are used as contenders. This shows that with real workloads it is very difficult to obtain a worst-case scenario in which the contention suffered is ubd.



(a) Contending requests (b) Contention delay Figure 6: Histogram of bus contenders and latency

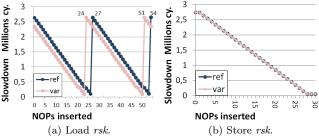


Figure 7: Slowdown when executed rsk-nop as scua against 3 rsk co-runners. Results shown as as a function of nop instructions

In a second experiment we run 4 rsk that constantly access the bus. In this case, see light-gray bars in Figure 6(a), we observe that on almost every arbitration round the number of contenders is  $N_c = 4$ . However this does not imply that the ubd is suffered by each request due to the synchrony effect. This is so because a given  $c_i$  does not always have the lowest RR priority. For instance, it can happen that when  $c_i$  tries to access the bus three other contenders are also ready but the core holding the bus is  $c_{i-1}$ , so that  $c_i$  suffers low contention delay to get the bus.

We analyze this phenomenon in more detail by measuring the actual contention delay  $\gamma_i$  each request suffers. Figure 6(b) shows the histogram of the contention delay suffered by all requests of the rsk under the reference and the variant architecture. We observe that the synchrony effect makes that almost all requests in each case have the same latency since the injection time among requests is the same. Further, we observe that the distance among the observed upper-bound delay, i.e.  $ubd_m$ , and the actual one -27 in this case - varies across the two architecture:  $ubd_m$  is 23 for the var architecture and 26 for the ref one. Hence, depending on the the injection time in the underlying architecture, the accuracy of  $ubd_m$  varies, which prevents using rsk to accurately derive ubd.

We observe that most of the requests, 98% of them in Figure 6(b), have the same contention delay. This value depends on the number of load operations in the body of the rsk: the load operations in the boundary of loop iterations have a higher injection time than consecutive load operations inside the body due to the effect of loop-iteration control operations. In our case we unroll the loop body as much as possible not to cause instruction cache misses. This allows reducing the overhead to less than 2%.

#### 5.3 Evaluation of rsk-nop methodology

As shown in Section 4, the injection time can be varied by inserting nop instructions between consecutive accesses of the rsk used as scua to derive ubd. In Figure 7(a) the vertical axis shows the slowdown (in millions of cycles) suffered by rsk-nop with respect to its execution in isolation and the horizontal axis represents the variation of  $\gamma$  in nops injected. As predicted in Figure 4, the slowdown is saw-tooth shaped, whose period is ubd (27 = 51 - 24) for var and (27 = 54 - 27) for the ref. Hence, the period of the saw-tooth shape is the same for both variant architectures, which evidences the robustness of

the method detecting ubd under different setups. Note that slowdown results have been obtained reading the execution time that can be easily obtained in any COTS multicore.

So far we have used load operations in the rsk and rsk-nop. We can also use stores, having in mind that our reference architecture has a store buffer that keeps store requests and allows instructions to proceed in the pipeline unless the buffer is full, i.e. a store request is considered completed as soon as it is put in the buffer. The requests in the buffer access the bus with an injection time  $\delta = 0$  since once the buffer is filled, requests can be issued in consecutive cycles. In a high occupation scenario of the buffer, store request suffer *ubd* in our scenario, i.e., one entry of the buffer is freed every ubd cycles. As  $\delta$  increases (by inserting nop operations), the slowdown in the rsk-nop corresponds to the difference between the latency of a new empty slot in the buffer, i.e., ubd, and  $\delta$ . When  $\delta$  is higher than ubdthe buffer is able to allocate an empty slot before a new request comes, thus the slowdown suffered is always zero because the buffer is effectively hiding the store latency. As it can be seen in Figure 7(b), this causes that for one entire period the slowdown has a saw-tooth shape, while for following periods, the slowdown is zero. We observe that the first period spans from  $k \in [1, ..., 28]$ , whose length matches the ubd. The one cycle shift in k is caused by the number of entries in the store buffer and its processing time.

#### 6. RELATED WORK

Buses in real-time systems are used for off-chip and on-chip communication. Our work focuses on on-chip buses, such as the AMBA bus [7]. Deriving WCET estimates for various arbitration policies has been analyzed in the past including Round-Robin [13], TDMA [9] a similar policy to round-robin with groups [13] called MBBA [4], or even a comparison between arbitration policies [6]. In [17] authors propose a method based on Performance Monitoring Counters (PMC) to enable deriving WCET estimates with Measurement-based timing analysis, when the *ubd* for a round-robin bus is known. All these works assume knowledge about the bus timing: slot sizes or maximum transfer times. Our work assumes no knowledge about the timing of the bus.

In [18] authors report a counter intuitive behavior with a round-robin based multicore: the execution time of a task running against a given number of cores can be smaller than its execution time when running against fewer number of cores. Our work identifies the reasons behind this counter intuitive behavior, namely the synchrony effect behavior, and takes advantage of it to derive the ubd.

Resource-stressing kernels (rsk) [15], are used to characterize the contention on certain resources of a multithreaded architecture. They are also used in [5] to characterize the NGMP [2] or in [11] to characterize the Freescale P4080.

In [1], which analyzes the impact of resource sharing in multicore, authors criticize the confidence that one can obtain with rsk. We acknowledge the need to increase the confidence on the results provided with rsk, and in fact the focus of this paper is increasing confidence on those measurements for which we propose rsk-nop. The need to increase confidence with measurements is also confirmed by [12] in which the contention results obtained with micro-benchmarks in [11] for the P4080 are used as input to a commercial timing analysis tool.

# 7. CONCLUSIONS

The lack of information about internal processor timing behavior advocates for the use of measurements to derive those unknown timing parameters. For the bus, this parameter is the maximum contention delay a request can suffer when accessing the bus: *ubd*. We have proposed a measurement-based methodology that needs no information about the bus timing

parameters to successfully derive ubd. Overall our methodology increases the trustworthiness on the derived ETB for COTS multicore processors deploying round-robin buses. Trustworthyness depends on both the soundness of the timing-analysis tool/technique and the input parameters given to the timing analysis tools,  $ubd_m$  in this case.

# Acknowledgments

The research leading to this work has received funding from: the European Union's Horizon 2020 research and innovation programme under grant agreement No 644080(SAFURE); the European Space Agency under Contract 789.2013 and NPI Contract 40001102880; and COST Action IC1202, Timing Analysis On Code-Level (TACLe). This work has also been partially supported by the Spanish Ministry of Science and Innovation under grant TIN2012-34557. Jaume Abella has been partially supported by the Ministry of Economy and Competitiveness under Ramon y Cajal postdoctoral fellowship number RYC-2013-14717.

#### 8. REFERENCES

- A. Abel et al. Impact of resource sharing on performance and performance prediction: A survey. In CONCUR, 2013.
- [2] Aeroflex Gaisler. Quad Core LEON4 SPARC V8 Processor - Data Sheet and Users Manual, 2011.
- [3] Aeroflex Gaisler. LEON4-N2X Data Sheet and User's Manual, 2013.
- [4] R. Bourgade et al. MBBA: A multi-bandwidth bus arbiter for hard real-time. In *Embedded and Multimedia Computing (EMC)*, 2010.
- [5] M. Fernández et al. Assessing the suitability of the NGMP multi-core processor in the space domain. EMSOFT, 2012.
- [6] J. Jalle et al. Deconstructing bus access control policies for real-time multicores. In SIES, 2013.
- [7] J. Jalle et al. AHRB: A high-performance time-composable amba ahb bus. In RTAS, 2014.
- [8] A. Jung et al. The h2rg infrared detector: introduction and results of data processing on different platforms. In European Space Agency, 2012.
- [9] T. Kelter et al. Bus-aware multicore WCET analysis through TDMA offset bounds. *ECRTS*, 2011.
- [10] Kingston. KVR667D2S5/2G Datasheet, 2011.
- [11] J. Nowotsch et al. Leveraging multi-core computing architectures in avionics. In *EDCC*, 2012.
- [12] J. Nowotsch et al. Multi-core interference-sensitive WCET analysis leveraging runtime resource capacity enforcement. In ECRTS, 2014.
- [13] M. Paolieri et al. Hardware support for WCET analysis of hard real-time multicore systems. In ISCA, 2009.
- [14] J. Poovey. Characterization of the EEMBC Benchmark Suite. North Carolina State University, 2007.
- [15] P. Radojković et al. On the evaluation of the impact of shared resources in multithreaded cots processors in time-critical environments. ACM TACO, 2012.
- [16] E. Salminen et al. Benchmarking mesh and hierarchical bus networks in system-on-chip context. *Journal of Systems Architecture*, 2007.
- [17] H. Shah et al. Measurement based WCET analysis for multi-core architectures. In RTNS, 2014.
- [18] H. Shah et al. Timing anomalies in multi-core architectures due to the interference on the shared resources. In ASP-DAC, 2014.
- [19] A. N. Udipi et al. Towards scalable, energy-efficient, bus-based on-chip networks. In HPCA, 2010.
- [20] D. Wang et al. DRAMsim: a memory system simulator. SIGARCH Comput. Archit. News, 2005.